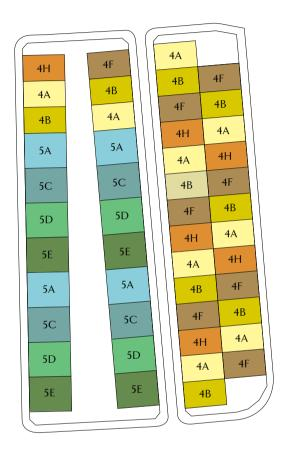


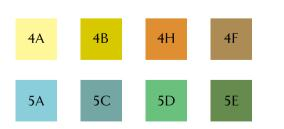
# FOREST VILLAS FLOOR PLANS



## SOBHA HARTLAND







#### UNIT TYPES

4 BR	SIZE	
	SQ. FT.	SQ.M.
4A	6,865.01	637.7
4B	6,153.40	571.6
4 F	6,485.26	602.5
4H	6,393.76	593.9

5 BR	SIZE	
	SQ. FT.	SQ. M.
5A	8,805.42	818.0
5C	8,383.15	778.8
5D	9,581.06	890.1
5 E	8,878.83	824.8









VILLA FEATURES



PRIVATE LIFT (only 5 bedroom)

MAID'S ROOM



OPTIONAL GLASS Panel garage



Ŷ

4 & 5 BEDROOMS Ensuite Bathrooms

2 & 3 CAR GARAGE

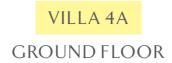




FAMILY LOUNGE



STATE-OF-THE-ART Kitchen

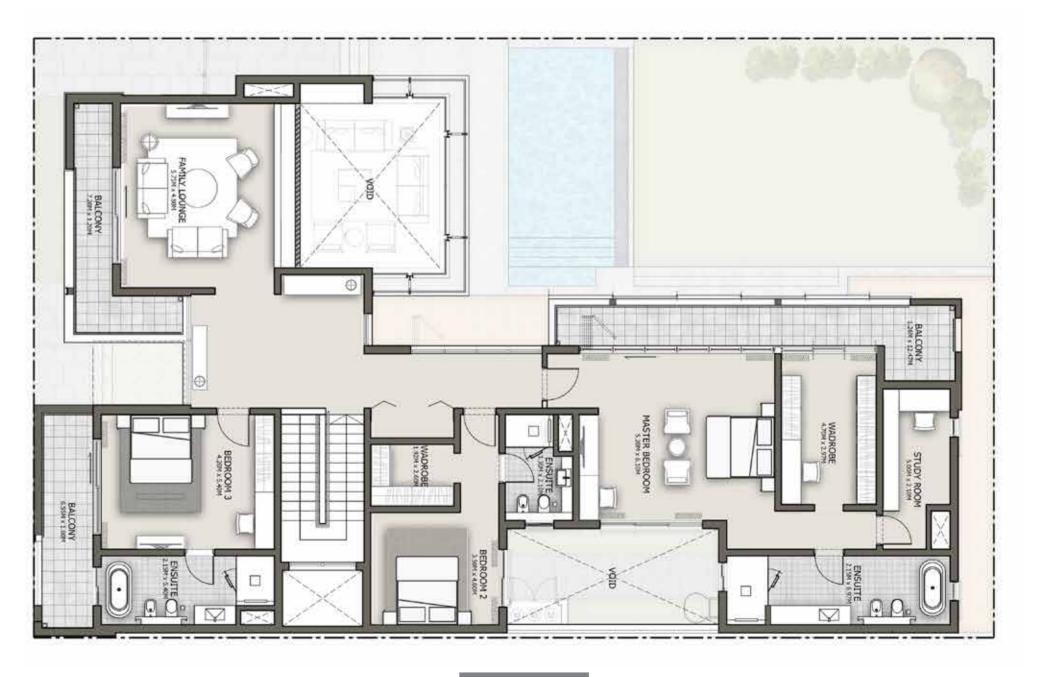








VILLA 4A FIRST FLOOR





#### SALEABLE AREA - 6,1 5 3.40 SQ.FT. 57 1.6 SQ.M.



4 BEDROOM



#### SALEABLEAREA - 6,1 5 3.40 SQ.FT. | 57 1.6 SQ.M.

**FIRST FLOOR** 

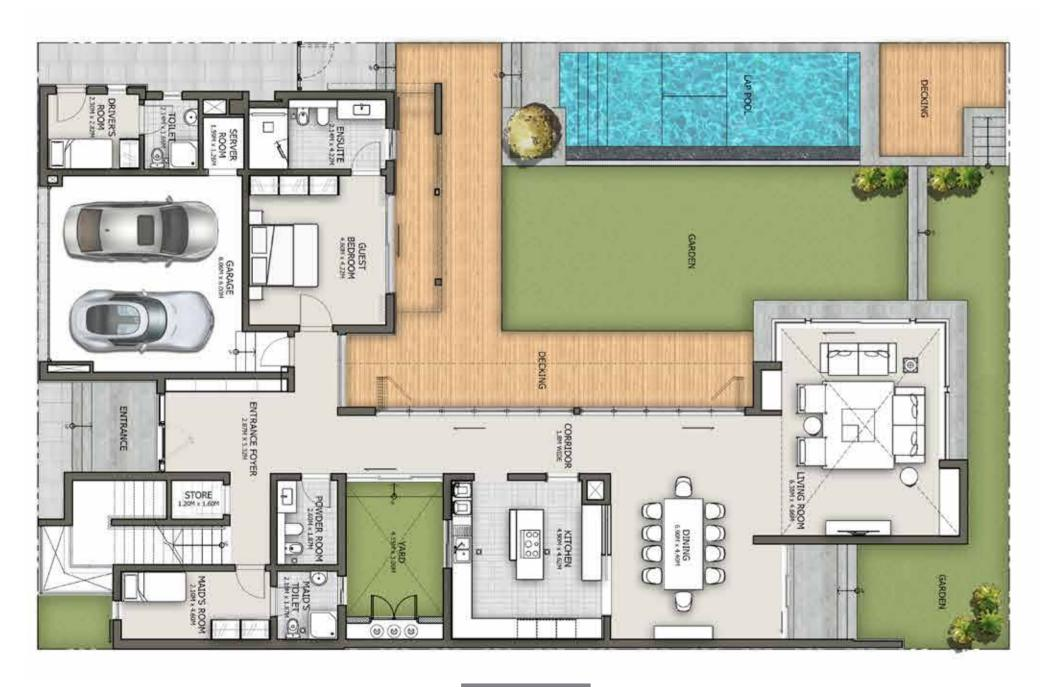








#### SALEABLE AREA - 6,485.26 SQ.FT. | 602.5 SQ.M.



4 BEDROOM

HARTLAND FOREST VILLAS



#### SALEABLEAREA - 6,485.26 SQ.FT. | 602.5 SQ.M.

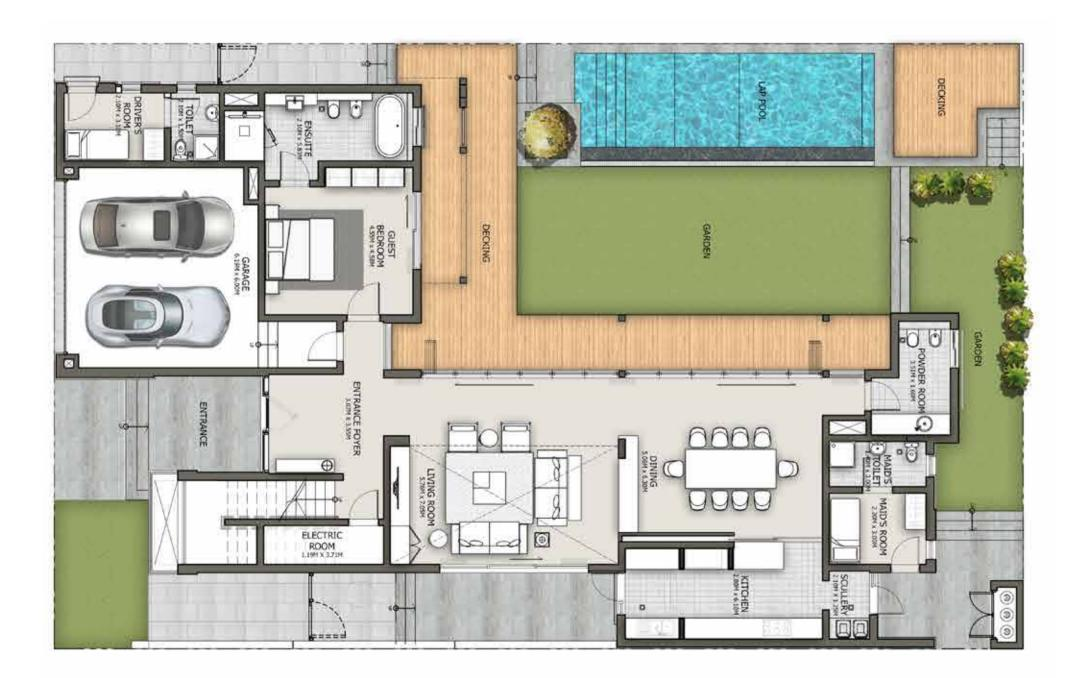


4 BEDROOM

The Floor plans and room sizes therein are indicative, the same are subject to change as per regulatory requirements. All materials dimensions and drawings are approximate. Developer reserves the rights to change without notice.







4 BEDROOM



#### SALEABLEAREA - 6,393.76 SQ.FT. | 593.9 SQ.M.









#### SALEABLEAREA - 8,805.42 SQ.FT. | 818.0 SQ.M.



5 BEDROOM



VILLA 5A FIRST FLOOR









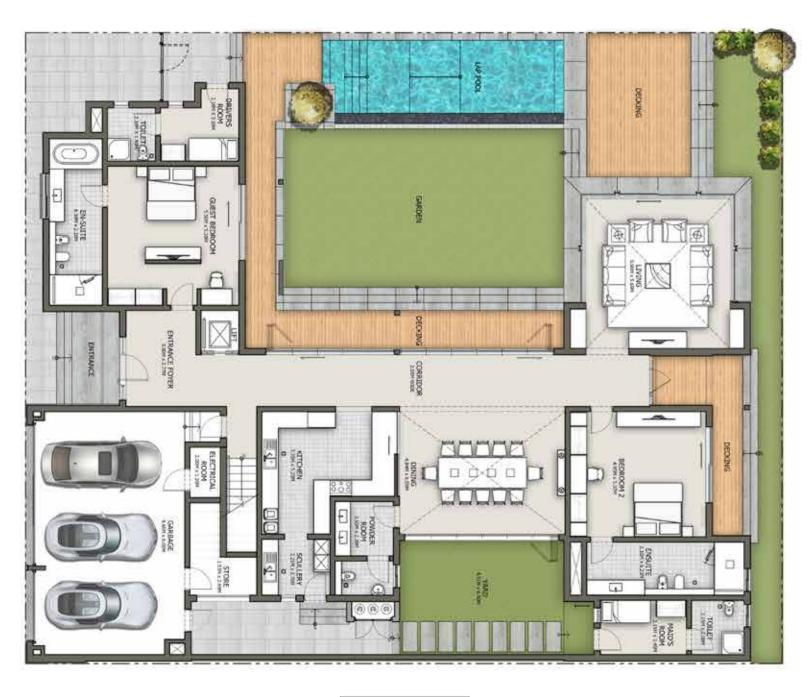
5 BEDROOM











5 BEDROOM



BALCONY -----· 0 



#### The Floor plans and room sizes therein are indicative, the same are subject to change as per regulatory requirements. All materials dimensions and drawings are approximate. Developer reserves the rights to change without notice.



### HARTLAND FOREST VILLAS

VILLA 5E **GROUND FLOOR** 

VILLA 5 E





